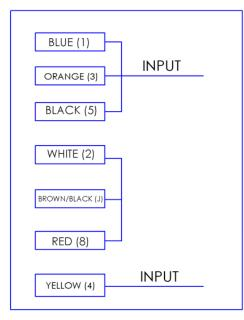
INPUT



WIRING DIAGRAM FOR BALDOR/RELIANCE MOTOR Model **EM1-3ABB1**1 HP, 3600 RPM, SINGLE PHASE, 115/230V, 60 HZ EXPLOSION PROOF, UL LISTED CLASS 1 GROUP D, 56C Frame



230V

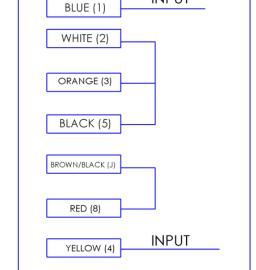




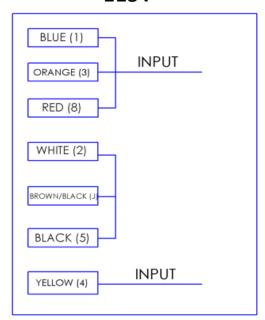


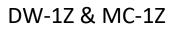
MOTOR NIPPLE. SEPARATE WIRE

NOT PROVIDED






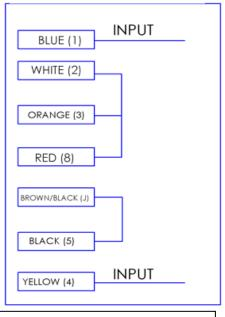




Counter-clockwise rotation



230V



- PUMP/MOTOR COMBINATIONS SHIPPED FROM FACTORY ARE ALWAYS WIRED FOR CORRECT ROTATION AND HIGH VOLTAGE (230V)
- INTERCHANGE THE 5 (BLACK) & 8 (RED) LEADS TO CHANGE ROTATION

SMITH PRECISION PRODUCTS COMPANY

P.O. Box 276, Newbury Park, CA 91319 USA 1299 Lawrence Drive, Newbury Park, CA 91320 USA Tel.: 805/498-6616 FAX: 805/499-2867

e-mail: INFO@smithpumps.com web: www.smithpumps.com